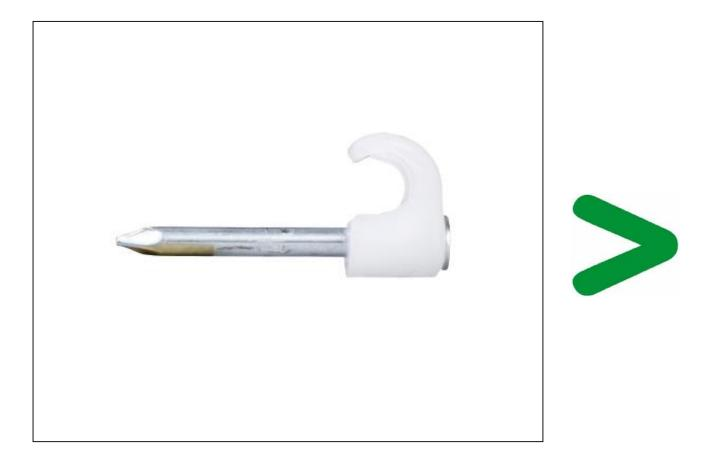
# **Product Environmental Profile**

## **TC NAIL CLIPS**

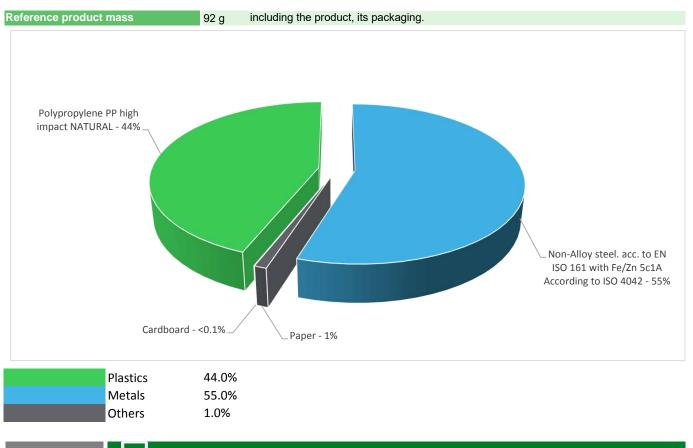




#### General information

Representative product	TC NAIL CLIPS - 2033017
Description of the product	The main function of TC Nail clips is used for the installation of round or flat cables of various dimensions in wood, hard fibreboard, concrete, plasterboard, etc.
Functional unit	To fix cables from 2 to 26 mm diameter in wood, hard fibreboard, concrete, plasterboard, etc

### Constituent materials



#### Substance assessment

Products of this range are designed in conformity with the requirements of the RoHS directive (European Directive 2011/65/EU of 8 June 2011) and do not contain, or only contain in the authorised proportions, lead, mercury, cadmium, hexavalent chromium or flame retardants (polybrominated biphenyls - PBB, polybrominated diphenyl ethers - PBDE) as mentioned in the Directive

As the products of the range are designed in accordance with the RoHS Directive (European Directive 2002/95/EC of 27 January 2003), they can be incorporated without any restriction in an assembly or an installation subject to this Directive.

Details of ROHS and REACH substances information are available on the Schneider-Electric Green Premium website <a href="http://www2.schneider-electric.com/sites/corporate/en/products-services/green-premium/green-premium.page">http://www2.schneider-electric.com/sites/corporate/en/products-services/green-premium/green-premium.page</a>

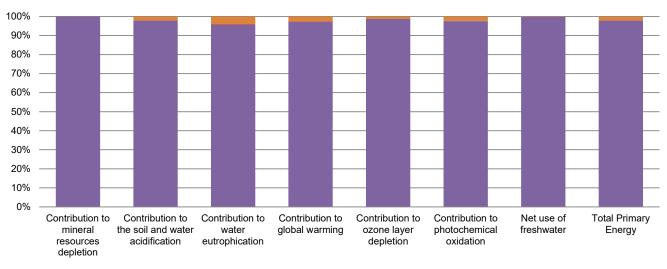
## **Additional environmental information**

	The TC NAIL CLIPS presents the following relevent environmental aspects				
Manufacturing	Manufactured at a Schneider Electric production site ISO14001 certified				
Distribution	Weight and volume of the packaging optimized, based on the European Union's packaging directive				
Distribution	Packaging weight is 1 g, consisting of paper (95.74%), cardboard (4.26%) Product distribution optimised by setting up local distribution centres				
Installation	The product does not require special installation procedure and requires little to no energy to install. The disposal of the packaging materials is accounted during the installation phase (including transport to disposal).				
Use	The product does not require special maintenance operations.				
End of life	End of life optimized to decrease the amount of waste and allow recovery of the product components and materials				
	No special end-of-life treatment required. According to countries' practices this product can enter the usual end-of-life treatment process.				
	Recyclability potential: 92%   Based on "ECO'DEEE recyclability and recoverability calculation method" (version V1, 20 Sep. 2008 presented to the French Agency for Environment and Energy Management: ADEME).				

## **P** Environmental impacts

Reference life time	20 years						
	Clip						
Installation elements	No special components needed						
Use scenario	This product does not have any energy consumption						
Geographical representativeness	Sweden						
Technological representativeness	The main function of TC Nail clips is used for the installation of round or flat cables of various dimensions in wood, hard fibreboard, concrete, plasterboard, etc.						
	Manufacturing	Installation	Use	End of life			
Energy model used	Manufacturing Plant: ELSO, Germany	Electricity grid mix 1kV- 60kV; AC; consumption mix, at consumer; 1kV - 60kV; SE	Electricity grid mix 1kV- 60kV; AC; consumption mix, at consumer; 1kV - 60kV; SE	Electricity grid mix 1kV- 60kV; AC; consumption mix, at consumer; 1kV - 60kV;			

Compulsory indicators TC NAIL CLIPS - 2033017							
Impact indicators	Unit	Total	Manufacturing	Distribution	Installation	Use	End of Life
Contribution to mineral resources depletion	kg Sb eq	6.74E-05	6.74E-05	0*	0*	0*	0*
Contribution to the soil and water acidification	kg SO <sub>2</sub> eq	1.20E-03	1.18E-03	0*	3.70E-07	0*	2.60E-05
Contribution to water eutrophication	kg PO4 <sup>3-</sup> eq	1.59E-04	1.52E-04	0*	7.43E-07	0*	6.36E-06
Contribution to global warming	kg CO <sub>2</sub> eq	3.60E-01	3.50E-01	0*	8.63E-04	0*	9.59E-03
Contribution to ozone layer depletion	kg CFC11 eq	4.07E-08	4.02E-08	0*	0*	0*	5.39E-10
Contribution to photochemical oxidation	kg $C_2H_4$ eq	1.21E-04	1.18E-04	0*	1.92E-07	0*	2.80E-06
Resources use	Unit	Total	Manufacturing	Distribution	Installation	Use	End of Life
Net use of freshwater	m3	5.32E-03	5.31E-03	0*	0*	0*	1.07E-05
Total Primary Energy	MJ	6.05E+00	5.92E+00	0*	6.32E-04	0*	1.31E-01



■ Manufacturing ■ Distribution ■ Installation ■ Use ■ End of life

Optional indicators		TC NAIL CLI	PS - 2033017				
Impact indicators	Unit	Total	Manufacturing	Distribution	Installation	Use	End of Life
Contribution to fossil resources depletion	MJ	3.39E+00	3.28E+00	0*	1.01E-03	0*	1.19E-01
Contribution to air pollution	m³	9.80E+01	9.71E+01	0*	2.21E-02	0*	9.25E-01
Contribution to water pollution	m³	2.85E+01	2.75E+01	0*	7.93E-03	0*	1.01E+00
Resources use	Unit	Total	Manufacturing	Distribution	Installation	Use	End of Life
Use of secondary material	kg	8.41E-05	8.41E-05	0*	0*	0*	0*
Total use of renewable primary energy resources	MJ	1.35E-01	1.34E-01	0*	2.95E-05	0*	1.46E-04
Total use of non-renewable primary energy resources	MJ	5.92E+00	5.78E+00	0*	6.02E-04	0*	1.30E-01
Use of renewable primary energy excluding renewable primary energy used as raw material	MJ	1.19E-01	1.19E-01	0*	2.95E-05	0*	1.46E-04
Use of renewable primary energy resources used as raw material	MJ	1.56E-02	1.56E-02	0*	0*	0*	0*
Use of non renewable primary energy excluding non renewable primary energy used as raw material	MJ	4.02E+00	3.89E+00	0*	6.02E-04	0*	1.30E-01
Use of non renewable primary energy resources used as raw material	MJ	1.90E+00	1.90E+00	0*	0*	0*	0*
Use of non renewable secondary fuels	MJ	0.00E+00	0*	0*	0*	0*	0*
Use of renewable secondary fuels	MJ	0.00E+00	0*	0*	0*	0*	0*
Waste categories	Unit	Total	Manufacturing	Distribution	Installation	Use	End of Life
Hazardous waste disposed	kg	5.43E+00	5.33E+00	0*	0*	0*	9.74E-02
Non hazardous waste disposed	kg	3.31E-01	3.30E-01	0*	1.07E-03	0*	4.03E-04
Radioactive waste disposed	kg	2.02E-04	2.02E-04	0*	3.43E-08	0*	6.17E-07
Other environmental information	Unit	Total	Manufacturing	Distribution	Installation	Use	End of Life
Materials for recycling	kg	9.20E-02	8.97E-03	0*	0*	0*	8.30E-02
Components for reuse	kg	0.00E+00	0*	0*	0*	0*	0*
Materials for energy recovery	kg	4.00E-04	0*	0*	0*	0*	4.00E-04
Exported Energy	MJ	5.27E-04	2.86E-07	0*	5.27E-04	0*	0*

\* represents less than 0.01% of the total life cycle of the reference flow

Life cycle assessment performed with EIME version EIME v5.8.1, database version 2016-11 in compliance with ISO14044.

The manufacturing phase is the life cycle phase which has the greatest impact on the majority of environmental indicators (based on compulsory indicators).

#### ENVPEP101027EN\_V1 - Product Environmental Profile - TC NAIL CLIPS

Please note that the values given above are only valid within the context specified and cannot be used directly to draw up the environmental assessment of an installation.

Registration number	ENVPEP101027EN_V1	Drafting rules	PCR-ed3-EN-2015 04 02
Date of issue	01/2019	Supplemented by	PSR-0003-ed1.1-EN-2015 10 16
Validity period	5 years	Information and reference documents	www.pep-ecopassport.org

Independent verification of the declaration and data

Internal X External

The elements of the present PEP cannot be compared with elements from another program.

Document in compliance with ISO 14021:2016 « Environmental labels and declarations - Self-declared environmental claims (Type II environmental labelling) »

Schneider Electric Industries SAS

Country Customer Care Center http://www.schneider-electric.com/contact

35, rue Joseph Monier

CS 30323

F- 92506 Rueil Malmaison Cedex RCS Nanterre 954 503 439 Capital social 896 313 776 €

www.schneider-electric.com

ENVPEP101027EN\_V1

Published by Schneider Electric

© 2017 - Schneider Electric - All rights reserved

01/2019